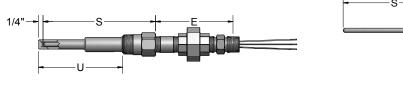
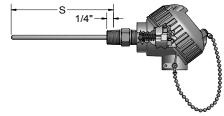


Spring-Loaded RTD/Thermowell Assemblies with General-Purpose Connection Heads are designed for use with various thermowell types. Complete assemblies can be ordered by selecting the RTD assembly below, the thermowell from the thermowell section of this catalog, and a temperature transmitter from the back of this section. Assemblies without a thermowell can be ordered by selecting the sensor assembly from this page and inserting the "S" length in table 2-0. These sensors are supplied with a 316 stainless steel sheath and are available in various tolerances and temperature ranges as noted in the tables below.





1-1 1-2 3-0 4-0 Select Thermowell Part # or Select Type and Range Example Order Number: R1T185L 48 3 SL 8HN 31, T-Insert 3 Digit Length Code 1-0 100 Ω Platinum RTD

Elements α = 0.003 85 °C-1

CODE		TEMP. RANGE	
DUPLEX			
R1T285L	Grade B	(-200 to 200) °C	
R5T285L	(1/5) Class B	(-30 to 150) °C	
RBF285L	Class B	(-50 to 200) °C	
RAF285L	Class A	(-30 to 200) °C	
R1T285H	Grade B	(-200 to 600) °C	
RAT285H	Class A	(-100 to 450) °C	
	DUPLEX R1T285L R5T285L RBF285L RAF285L R1T285H	TOLERANCE 10	

[1] Refer to RTD tolerance information in the General Information section for calculations to determine specific tolerance at temperature.

1-1 Sheath Diameters

(CODE	DIAMETERS (inches) 316 SS
3	38	3/16
4	18	1/4
_		

1-2 Element Connection

CODE	DESCRIPTION	
2	2-wire element	
3	3-wire element	
4 ^[1]	4-wire element	
[1] Not available in duplex or with 440 Series Transmitter		

Select thermowell part number from Thermowell Section, or specify 3 digit "S" length in inches if no thermowell is required.

2-0

3-0 Element Options

CODE	DESCRIPTION	
SL ^[1]	Spring-loaded element	
SC	Self-contained spring-loaded element	
SN Self-contained spring-loaded element with Buna-N oil seal 121°C [250°F] 100 PSI Max		
[1] Not available with option 35T, 36T, or 37T		

4-0 Head Mounting Fittings

CODE	DESCRIPTION	CODE	DESCRIPTION	
STEEL	STEEL FITTINGS		316SS FITTINGS	
6HN	1/2" x 1/2" NPT hex nipple 1" length	8HN	1/2" x 1/2" NPT hex nipple 1" length	
6PN_	1/2" NPT pipe nipple (specify "E" length in inches)	8PN_	1/2" NPT pipe nipple (specify "E" length in inches)	
6PU_ [1]	1/2" NPT union/nipple (specify "E" length in inches)	8PU_ [1]	1/2" NPT union/nipple (specify "E" length in inches)	
[1] 4" M	[1] 4" Minimum length required			

Head and Sheath Terminations

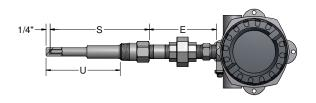
CODE	DESCRIPTION	
22	3" Individual fluoropolymer leads with terminal pins	
31	Aluminum screw-cover head	
34	Cast iron screw-cover head	
35T-642A	(4 to 20) mA HART® Field Transmitter with aluminum general- purpose housing	
36T82-D10	(4 to 20) mA dual input HART® transmitter with digital display and general-purpose aluminum housing with glass lid	
37T-662A	(4 to 20) mA HART® dual cavity field temperature transmitter with general-purpose aluminum housing	
49	Flip-top aluminum head	
63	White polypropylene screw-cover head	
91	316 L stainless steel screw-cover head	
4-2 Options		
W ^[1]	Epoxy Coating	
GS	Ground screw	
I	Stainless tag	
NB	1/2" NPT nylon conduit reducer bushing	
SB	1/2" NPT conduit reducer bushing	
T-440	(4 to 20) mA head-mounted RTD transmitter	
T-441	(4 to 20) mA isolated head-mounted transmitter	
T-442	(4 to 20) mA isolated HART® head-mounted transmitter	
T82-00	(4 to 20) mA dual input HART® head-mounted transmitter	
See transmitter ordering information in back of section.		
[1] Available with option 31 only.		

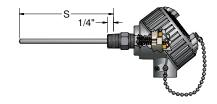
 $\mathsf{HART}^{\$}$ is a registered trademark of HART Communication Foundation.





Spring-Loaded RTD/Thermowell Assemblies with Explosion-Proof Connection Heads are designed for use with various thermowell types. Complete assemblies can be ordered by selecting the RTD assembly below, the thermowell from the thermowell section of this catalog, and a temperature transmitter from the back of this section. Assemblies without a thermowell can be ordered by selecting the sensor assembly from this page and inserting the "S" length in table 2-0. These sensors are supplied with a 316 stainless steel sheath and are available in various tolerances and temperature ranges as noted in the tables below.






ORDER CODES

Example Order Number:

1-0 1-1 1-2 **RBF185L** 48 3



4-0 4-1 4-2 **8HN 93, T-**

Select Type and Range from back of section

1-0 100 Ω Platinum RTD Elements α = 0.003 85 °C⁻¹

CODE		TOLERANCE ^[1]	TEMP. RANGE
SINGLE	DUPLEX		
R1T185L	R1T285L	Grade B	(-200 to 200) °C
R5T185L	R5T285L	(1/5) Class B	(-30 to 150) °C
RBF185L	RBF285L	Class B	(-50 to 200) °C
RAF185L	RAF285L	Class A	(-30 to 200) °C
R1T185H	R1T285H	Grade B	(-200 to 600) °C
RAT185H	RAT285H	Class A	(-100 to 450) °C
	D=D / .		

[1] Refer to RTD tolerance information in the General Information section for calculations to determine specific tolerance at temperature.

1-1 Sheath Diameters

CODE	DIAMETERS (inches) 316 SS	
38	3/16	
48	1/4	

1-2 Element Connection

CODE	DESCRIPTION	
2	2-wire element	
3	3-wire element	
4 ^[1]	4-wire element	
[1] Not available in duplex or with 440 Series Transmitter		

2-0

Select thermowell part number from Thermowell Section, or specify 3 digit "S" length in inches if no thermowell is required.

HART® is a registered trademark of HART Communication Foundation.

4-1 Head Terminations

CODE	DESCRIPTION	
74	Dual conduit DIN form B aluminum explosion-proof/flame-proof head, NEC, IEC, Atex approved	
75T-642C	(4 to 20) mA HART® field transmitter with aluminum explosion-proof housing, Group A	
76T82- D10	(4 to 20) mA dual input HART® field transmitter with digital display and explosion-proof aluminum housing, Group A	
77T-662C	(4 to 20) mA HART® field transmitter with dual cavity explosion-proof aluminum housing, Group A	
93	Aluminum explosion-proof/flame-proof head, NEC, IEC, Atex approved	
94	316L stainless steel explosion-proof/flame-proof head, NEC, IEC, Atex approved	
4-2 Options		
SB	1/2" NPT conduit reducer bushing	
I	Stainless tag	
T-440 ^[1]	(4 to 20) mA head-mounted RTD transmitter	
T-441	(4 to 20) mA isolated head-mounted transmitter	
T-442	(4 to 20) mA isolated HART® head-mounted transmitter	
T82-00	T82-00 (4 to 20) mA dual input, isolated HART® head-mounted transmitter	
See transmitter ordering information in back of section.		
[1] Not available with option 74.		

4-0 Head Mounting Fittings

CODE	DESCRIPTION	CODE	DESCRIPTION
STEEL FITTINGS		316SS FITTINGS	
6HN	1/2" x 1/2" NPT hex nipple 1" length	8HN	1/2" x 1/2" NPT hex nipple 1" length
6PN_	1/2" NPT pipe nipple (specify "E" length in inches)	8PN_	1/2" NPT pipe nipple (specify "E" length in inches)
6XU_ [1]	1/2" NPT union/nipple (specify "E" length in inches)	8XU_ [1]	1/2" NPT union/nipple (specify "E" length in inches)
[1] 3 1/2" Minimum length required			

3-0 Element Options

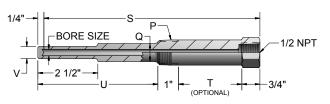
CODE	DESCRIPTION	
SL ^[1]	Spring-loaded element	
SC	Self-contained spring-loaded element	
SN Self-contained spring-loaded element with Buna-N oil seal 121°C [250°F] 100 PSI Max.		
[1] Not available with option 75T, 76T, or 77T		

) pyromalion:

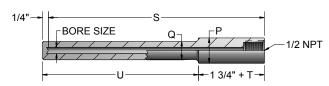
THERMOWELLS

The drilled thermowells listed below are those most commonly found in process applications. Other types and styles are listed later in this section. The thermowells listed below are available as separate component wells and can be ordered by the code numbers listed below. They can also be ordered as a part of a complete sensor assembly. Consult factory for wells with different mounting threads, lengths, and materials.

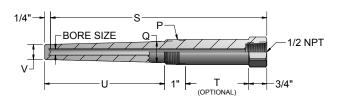
STANDARD-DUTY WELLS



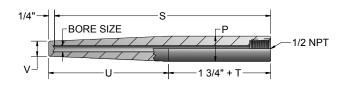
STRAIGHT-SHANK, SOCKET-WELD



HEAVY-DUTY WELLS



WELD-IN WELLS



ORDER CODES

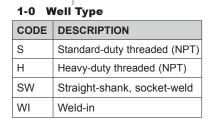
1-4

08

1-3

06





1-1 Bore Size

CODE	DESCRIPTION	
4	0.260 Dia. Bore	

1-2 Pipe Size "P"

CODE DESCRIPTION	
C 1/2" Pipe ^[1]	
D	3/4" Pipe
Е	1" Pipe
[1] Only available with well type S or H	

1-0 1-1

4

D

1-3 Length Dimensions (inches)

CODE	CODE "S"		"S" "U" DIMENSIONS		U" DIMENSIONS
CODE	DIMENSIONS	NO LAG	WITH STANDARD LAG		
04	4	2(1/2)	N/A		
06	6	4(1/2)	2(1/2)		
09	9	7(1/2)	4(1/2)		
12	12	10(1/2)	7(1/2)		
15	15	13(1/2)	10(1/2)		
18	18	16(1/2)	13(1/2)		
24	24	22(1/2)	19(1/2)		

1-6 Well Options

1-6

S

1-5

	CODE	DESCRIPTION	
	C8	316 stainless steel well cap and chain Brass well cap and chain	
	C22		
S Customer specified part number mar the thermowell - (10 digit maximum)		Customer specified part number marked on the thermowell - (10 digit maximum)	

1-5 Optional "T" Lag Dimension

CODE	DESCRIPTION	
Leave blank if No Lag is required		
T2	2" Lag standard on 6" well	
T3 3" Lag standard on 9, 12, 15, 18, 24" w		
T	Special Lag specify "T" dimension in inches	

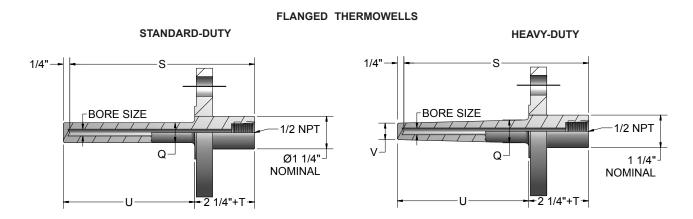
1-4 Material

CODE	DESCRIPTION	
08	316 stainless steel	
09	304 stainless steel	




THERMOWELLS

The flanged thermowells described on this page are those commonly found in most process applications. These wells are supplied as standard- or heavy-duty with raised-faced flanges. Other types and styles are listed later in this section. Consult factory for wells with different flange sides, lengths, and materials.



ORDER CODES



1-4 Pressure Rating

CODE	DESCRIPTION	
1	150 class	
3	300 class	

CODE	DESCRIPTION		
CODE	"S" DIMENSION	"U" DIMENSION	
06	6	4	
09	9	7	
12	12	10	
15	15	13	
18	18	16	
24	24	22	

